CONSUMER PRODUCTS INDUSTRY UPDATE



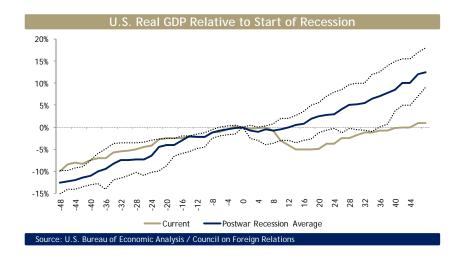
ISSUE 13 VOLUME 1 January 2014

Fourth Quarter 2013 **Consumer Products Industry Highlights**



Hampered by a stubbornly anemic economic recovery, consumer products companies are, on the whole, reporting weaker than historical organic growth rates and thus looking increasingly to acquisitions to drive growth and enhance profitability. Fortunately, many interested strategic acquirers are sitting on substantial cash reserves (as illustrated by the greater than \$1.2 trillion held by the non-financial members of the S&P 500) and have access to capital markets which are offering favorable terms, even though economic conditions have tempered financial results. The only thing missing is a sufficient inventory of attractive businesses for sale.

While there are, of course, no certainties in life, the trend line of this recovery would not seem to imply a material economic turnaround in the near term. According to the U.S. Bureau of Economic Analysis, we are currently experiencing far and away the slowest economic recovery in the postwar era. The chart below depicts the rate of GDP growth in the months before and after a recovery, with the upper dotted line representing the mildest postwar downturn and the lower, the great depression.



Dresner Partners Specialty Retail and Consumer Products Team

Steven Dresner

President (312) 726-7206 sdresner@dresnerco.com

Alan Mustacchi

Managing Director Head of Specialty Retail and Consumer Products Investment Banking (212) 390-0089 amustacchi@dresnerco.com

Paul Hoffman

Senior Vice President (312) 780-7229 phoffman@dresnerco.com

Brian Schofield

Associate (312) 780-7227 bschofield@dresnerco.com

Nishant Tulsian

Associate (312) 780-7220 ntulsian@dresnerco.com

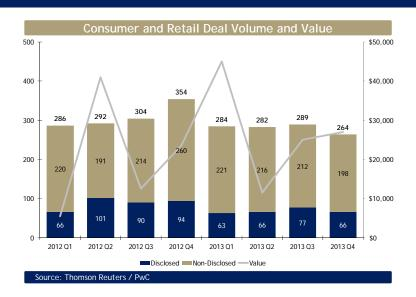
In spite of increasing retail and consumer M&A demand. transaction activity actually declined by more than 9% to 1,119 deals in 2013 as compared to 1,236 in 2012. That shortfall of businesses available for sale is only further exacerbated by the seemingly ever-increasing level of

private equity available for acquisitions, which now exceeds an estimated \$300 billion with an expanding overhang of \$50 billion in commitments at or near the expiration of their investment periods.

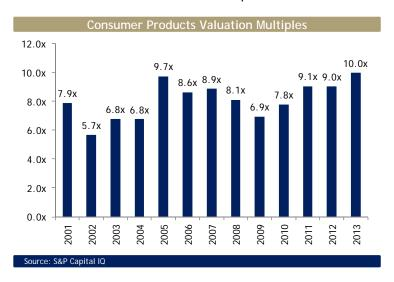
As indicated on the next page, the decline in retail & consumer M&A transaction volume has only accelerated year over year, from 0.7% in the first quarter to a whopping 25.4% in the fourth quarter (principally as a result of tax-induced activity in the fourth quarter of 2012), thus only increasing the supply-demand imbalance.



Consumer Products Industry Highlights



Not surprisingly, given the current market, valuation multiples for middle-market consumer products have demonstrated a steady upward march since the market crash of 2008. In fact, consumer products company multiples reached 10.0x EBITDA in 2013, levels not seen since prior to the crash.



After another less than stellar holiday season, in which retailers were forced to resort once again to heavy discounts and promotions just to drive mediocre sales growth of 3.8%, and the continued growth in ecommerce resulting in fewer mall visits, most experts agree that successful retailers will continue to focus on reducing square footage and in-store inventory. This changing paradigm has materially increased the financial, efficiency, and technology demands on consumer products companies and as a result, smaller, less capitalized players face a widening competitive disadvantage and significantly higher risk profiles.

For those businesses even considering a potential exit in the near to mid-term, this would appear to be an opportune time to consider their options.





Consumer Products Experience






















































Fashion Apparel, Footwear, and Accessories

		Valua	tion Metrics							
	Stock	52 - Week		% Change	Market	Enterprise	Enterp	rise Value	to:	Price to
	Price	High	Low	Quarter	Cap	Value	Revenue	EBITDA	EBIT	Earnings
American Apparel, Inc. (AMEX:APP)	\$1.23	\$2.40	\$1.00	-5.4%	\$135.9	\$380.7	0.6x	21.9x	NM	NM
Crocs, Inc. (NasdaqGS:CROX)	\$15.92	\$17.95	\$11.96	17.1%	\$1,408.6	\$1,089.7	0.9x	7.0x	9.5x	20.3x
Deckers Oudoor Corp. (NasdaqGS:DECK)	\$84.46	\$87.82	\$35.70	28.1%	\$2,917.0	\$3,078.3	2.1x	16.1x	20.0x	31.5x
Delta Apparel Inc. (AMEX:DLA)	\$16.98	\$19.23	\$12.80	2.5%	\$133.7	\$268.5	0.6x	16.1x	31.1x	88.0x
Fifth & Pacific Companies, Inc. (NYSE:FNP)	\$32.07	\$34.41	\$12.32	27.6%	\$3,936.4	\$4,458.3	2.7x	70.5x	NM	NM
G-III Apparel Group, Ltd. (NasdaqGS:GIII)	\$73.96	\$74.88	\$33.16	35.5%	\$1,508.7	\$1,718.4	1.1x	12.1x	13.3x	20.1x
Hampshire Group, Limited (OTCPK:HAMP)	\$3.40	\$4.84	\$2.40	-18.1%	\$28.7	\$43.1	0.4x	NM	NM	NM
Joe's Jeans Inc. (NasdayCM:JOEZ)	\$1.10	\$2.04	\$0.98	2.8%	\$74.3	\$61.7	0.5x	6.6x	8.4x	17.0x
Oxford Industries Inc. (NYSE:OXM)	\$80.67	\$81.23	\$42.19	18.7%	\$1,324.0	\$1,481.4	1.6x	13.9x	20.0x	30.6x
Perry Ellis International Inc. (NasdaqGS:PERY)	\$15.79	\$22.19	\$14.14	-16.2%	\$236.8	\$379.7	0.4x	8.1x	11.4x	21.2x
R.G. Barry Corporation (NasdaqGS:DFZ)	\$19.30	\$19.79	\$11.24	2.1%	\$219.8	\$219.9	1.6x	10.2x	11.8x	18.4x
Skechers USA Inc. (NYSE:SKX)	\$33.13	\$34.95	\$17.02	6.5%	\$1,681.2	\$1,528.3	0.8x	11.9x	17.9x	39.8x
Steven Madden, Ltd. (NasdaqGS:SHOO)	\$36.59	\$39.48	\$27.34	2.0%	\$2,479.9	\$2,337.8	1.8x	11.0x	11.8x	19.4x

Notes

(1) EBITDA statistics don't include NYSE:FNP

(2) EBIT statistics don't include AMEX:APP and AMEX:DLA

Source: S&P Capital IQ

High	2.7x	21.9x	20.0x	88.0x	
Low	0.4x	6.6x	8.4x	17.0x	
Mean	1.2x	12.3x	13.8x	30.6x	İ
Median	0.9x	11.9x	11.8x	20.7x	İ

41.5%

44.1%

Mean

Median

9.0%

8.2%

		Performa	nce Metrics					
	TTM	Revenue	Ī	TM Financial	S		Margins	
	as of	Growth	Revenue	EBITDA	EBIT	Gross Profit	EBITDA	EBIT
American Apparel, Inc. (AMEX:APP)	9/30/2013	6.0%	\$637.9	\$17.4	(\$8.2)	52.4%	2.7%	NM
rocs, Inc. (NasdaqGS:CROX)	9/30/2013	7.9%	\$1,189.0	\$155.8	\$114.8	52.7%	13.1%	9.7%
Deckers Oudoor Corp. (NasdaqGS:DECK)	9/30/2013	2.6%	\$1,437.8	\$191.7	\$153.8	44.9%	13.3%	10.7%
elta Apparel Inc. (AMEX:DLA)	9/28/2013	-2.7%	\$483.0	\$16.7	\$8.6	21.7%	3.5%	1.8%
ifth & Pacific Companies, Inc. (NYSE:FNP)	9/28/2013	14.0%	\$1,670.9	\$63.3	(\$2.0)	55.8%	3.8%	NM
i-III Apparel Group, Ltd. (NasdaqGS:GIII)	10/31/2013	22.9%	\$1,620.8	\$141.8	\$129.3	33.1%	8.8%	8.0%
ampshire Group, Limited (OTCPK:HAMP)	9/28/2013	-6.2%	\$112.9	(\$9.2)	(\$12.7)	20.1%	NM	NM
oe's Jeans Inc. (NasdayCM:JOEZ)	8/31/2013	11.9%	\$123.4	\$9.4	\$7.3	45.7%	7.6%	5.9%
exford Industries Inc. (NYSE:OXM)	11/2/2013	10.3%	\$903.0	\$106.5	\$74.0	55.0%	11.8%	8.2%
erry Ellis International Inc. (NasdaqGS:PERY)	11/2/2013	1.5%	\$954.5	\$47.0	\$33.5	32.8%	4.9%	3.5%
.G. Barry Corporation (NasdaqGS:DFZ)	9/28/2013	-7.4%	\$141.7	\$21.6	\$18.7	44.1%	15.2%	13.2%
kechers USA Inc. (NYSE:SKX)	9/30/2013	23.6%	\$1,798.7	\$128.1	\$85.3	44.1%	7.1%	4.7%
teven Madden, Ltd. (NasdaqGS:SHOO)	9/30/2013	8.0%	\$1,286.9	\$212.1	\$198.9	37.1%	16.5%	15.5%
					High	55.8%	16.5%	15.5%
					Low	20.1%	2.7%	1.8%

Source: S&P Capital IQ

8.1%

8.1%



	Fashion Apparel, Footwear, and	Accessories					
Closed	Toront Dunings Boundaries	Division / Immedia	Callena	Percent	TCV	TEV/	TEV/
Date Target 12/24/2013 McCubbin	Target Business Description	Buyers/Investors Guardian Capital	-	Sought (%)	TEV	EBITDA	Revenue
Hosiery, LLC	McCubbin Hosiery, LLC designs, manufactures, and distributes hosiery for men, women, and children. It offers footwear, such as slippers and toes;	Partners	-	•			•
·	athletic and lifestyle footwear for fashion icons, actresses, Olympic soccer						
	players, and scores of tennis champions; soft-soled leather footwear for						
	newborns and four-year-olds, including organic socks for infants and toddlers;						
	and layette and children's clothing, such as infant booties, socks, and tights. The company sells its products through retailers and wholesalers in the United						
	States and internationally. McCubbin Hosiery was founded in 1952 and is						
	based in Oklahoma City, Oklahoma.						
12/01/2013 Crafted Apparel	Crafted Apparel LLC manufactures apparel for men and women. It offers	POW Inc.	-	100.0		-	-
LLC	technical jackets, technical pants, gloves, headwear, tee shirts,						
	fleece/sweatpants, sportswear jackets, and gift cards. The company offers its products through its stores and dealers in the United States. It also offers its						
	products unloading stores and dealers in the office states. It also offers its products online. The company was founded in 2000 and is based in Los						
	Angeles, California. As of December 1, 2013, Crafted Apparel LLC operates as						
	a subsidiary of POW Inc.						
12/10/2013 Metro Sportswea		Bain Capital, LLC	-	-			
Limited	weather outerwear for men, women, youth, and kids. The company offers						
	vests, pants, jackets, parkas, and coats; and accessories, such as hats, mittens, gloves, beanies, and scarves. It serves customers through a network						
	of dealers in Canada and internationally. The company was founded in 1957						
	and is based in Toronto, Canada with an additional office in Denver, Colorado.						
12/10/2013 Charles David of	•		, -	100.0		-	
California, Inc.	for women. The company offers shoes, boots, ankle boots, sandals, pumps, wedges, and flats. It offers its products through a network of retail outlets,	Inc.					
	department stores, and boutiques, as well as sells online. The company was						
	founded in 1987 and is headquartered in Los Angeles, California. It has						
	locations in Scottsdale, Arizona; Santa Monica, San Diego, and Costa Mesa,						
	California; Miami, Florida; and Chicago, Illinois. As of December 10, 2013,						
	Charles David of California, Inc. operates as a subsidiary of New York Transit, Inc.						
12/02/2013 Tribal Sportswea	r Tribal Sportswear General Partnership designs and produces clothing for	Haggar Clothing	Kilmer Capital	100.0			
General	women. It provides jackets, skirts, dresses, loungewear, career-wear, and	Co. Inc.	Partners				
Partnership	denim jeans. The company offers its products through retailers in the United						
	States, Canada, the United Kingdom, and Finland. Tribal Sportswear General						
	Partnership was founded in 1970 and is based in Montreal, Canada. As of December 2, 2013, Tribal Sportswear General Partnership operates as a						
	subsidiary of Haggar Clothing Co. Inc.						
11/22/2013 Skip Hop, Inc.	Skip Hop, Inc. manufactures and markets baby-care bags and accessories for	Fireman Capital	-				
	parents. The company's products include diaper bags, coolers, pacifier	Partners					
	pockets, swipes, triple bottle bags, backpacks, lunch bags, and wipes cases.						
	Additionally, it supplies cribs, changing pads, bath toys, and pallette bowls.						
11/19/2013 TMAP, LLC	The company was founded in 2003 and is based in New York, New York. TMAP, LLC provides clothing, accessories, shoes, and lifestyle products for	Kering SA	-	51.0			
	men and women worldwide. It offers neck drape, side drape, wrap, tee, and	•					
	turtle dresses; accessories, such as belts, fingerless gloves, scarf with						
	fringes, pom pom hats, and loop pin stripe shawls; and shoes, such as						
	ballerinas. The company also provides men clothing; and accessories, such as						
	men gloves, studded nappa vintage belts, aviators, and shoes. In addition, it offers lifestyle products, such as home and library products and scents. The						
	company provides its products through boutiques in Florida and Hamptons;						
	and department and specialty stores, as well as online. Tomas Maier was						
	founded in 1997 and is based in Delray Beach, Florida. As of November 19,						
11/05/2012 Duck Hand	2013, TMAP, LLC operates as a subsidiary of Kering SA.	Drocpost Prond		100.0			
11/05/2013 Duck Head Apparel	Duck Head Apparel Company, Inc. designs and manufactures apparel and footwear for men, women, and kids. The company provides casual khakis,	Prospect Brands, LLC	•	100.0			-
Company, Inc.	shorts, shirts, and sportswear; and shoes. It markets and sells its products	220					
, ,,	through retailers in the United States. Duck Head Apparel Company, Inc. was						
	formerly known as O'Bryan Brothers Manufacturing Company. The company						
	was founded in 1865 and is based in Winder, Georgia. As of November 5,						
	2013, Duck Head Apparel Company, Inc. operates as a subsidiary of Prospect Brands, LLC.						
	Dianus, ELO.						





	Fashion Apparel, Footwear, and	Accessories					
Closed Date Target	Target Business Description	Buyers/Investors	Sellers	Percent Sought (%)	TEV	TEV/ EBITDA	TEV/ Revenue
10/23/2013 Gerber Childrenswear, LLC	Gerber Childrenswear, LLC manufactures and markets infant and toddler apparel and related products. The company offers T-shirts, sleepwear, bibs/burp cloths, bath/bedding products, cloth diapers, hospital essentials, baby caps and mitten sets, terry socks, booties, and bodysuits for newborns; and pajamas, training pants, blanket sleepers, underwear, bodysuits, playwear, and toys for boys, girls, and neutrals. It markets its products online; and through retail stores in the United States and internationally. The company was founded in 1928 and is based in Greenville, South Carolina. As of October 23, 2013, Gerber Childrenswear, LLC operates as a subsidiary of Providence Apparel Inc.	Providence Apparel Inc.	Sun Capital Partners, Inc.	100.0	-	-	-
10/02/2013 Nau, Inc.	Nau, Inc. designs, manufactures, and sells urban and outdoor apparel to men and women. It offers jackets and vests, blazers, shirts, pants and shorts, baselayers, insulations, dresses and skirts, and accessories through stores in the United States, Germany, and Switzerland. The company was founded in 2005 and is based in Portland, Oregon. As of June 24, 2008, Nau, Inc. operates as a subsidiary of Horny Toad Activewear, Inc. As of October 2, 2013, Nau, Inc. operates as a subsidiary of Blackyak Co., Ltd.	BLACKYAK CO. LTD.	Horny Toad, Inc.	100.0	-	-	-
10/07/2013 Maidenform Brands, Inc.	Maidenform Brands, Inc. designs, sources, and markets a range of intimate apparel products for women in the United States and internationally. It operates in two segments, Wholesale and Retail. The company primarily sells bras, panties, and shapewear under various brands. Its shapewear products include thigh slimmers, waist nipper briefs, waist nippers, body briefers, control slips, and control camisoles. The company also sells sleepwear, bra accessories, and girl bras under the Maidenform label purchased from its licensees and other third-party vendors. In addition, it produces private label bras and shapewear; and designs, sources, and markets a collection of women's intimate apparel products under a license agreement. Further, the company grants licenses to other parties to manufacture and sell specified products under its trademarks. Maidenform Brands, Inc. sells its products through various distribution channels, including department stores and national chain stores, mass merchants, specialty retailers, off-price retailers, and licensees, as well as company-operated outlet stores and Websites. It operates outlet stores in the United States and Puerto Rico. Maidenform Brands, Inc. is headquartered in Iselin, New Jersey. As of October 7, 2013, Maidenform Brands, Inc. operates as a subsidiary of Hanesbrands Inc.	Hanesbrands Inc. (NYSE:HBI)	Royce & Associates, LLC; Tocqueville Asset Management LP; Security Investors, LLC	100.0	\$567.1	13.1x	1.0x
10/21/2013 Hickey-Freeman Co., Inc.	Hickey-Freeman Co., Inc. engages in the manufacture of suits. It offers tailored clothing, sportcoats and blazers, mahogany collection, dress shirts, trousers, formalwear, sport shirts, tees/polos, sweaters Jackets/outerwear, pants, shorts, swim wear, ties, belts, gloves and scarves, leather goods, bags, socks, formal accessories, and cuffs. The company was formerly known as Hickey, Freeman & Mahon Company. Hickey-Freeman Co., Inc. was founded in 1899 and is headquartered in Rochester, New York. Hickey-Freeman Co., Inc. operates as a subsidiary of Hartmarx Corp. As of October 21, 2013, Hickey-Freeman Co., Inc. operates as a subsidiary of Samuelsohn Limited.	Samuelsohn Limited	W Diamond Group Corporation	100.0	-	-	-
10/22/2013 The Marena Group, Inc.	The Marena Group, Inc. manufactures compression garments for men and women. It offers surgical compression garments, girdles, body suits, bras, vests and sleeves, binders, face masks, and shapewear. It also offers its products online. The company was founded in 1994 and is based in Lawrenceville, Georgia.	-	-	100.0	-		





Performance Apparel and Sporting Goods

		Valu	ation Metrics							
	Stock	52 - Week		% Change	Market	Enterprise	Enterp	rise Value	e to:	Price to
	Price	High	Low	Quarter	Cap	Value	Revenue	EBITDA	EBIT	Earnings
Bauer Performance Sports Ltd. (TSX:BAU)	\$13.34	\$13.64	\$9.82	7.0%	\$561.0	\$756.0	1.8x	14.8x	17.5x	15.9x
Billabong International Limited (ASX:BBG)	\$0.45	\$0.91	\$0.11	28.8%	\$214.6	\$395.2	0.3x	5.6x	12.3x	16.7x
Black Diamond, Inc. (NasdaqGS:BDE)	\$13.33	\$15.15	\$7.55	9.6%	\$432.2	\$473.8	2.5x	130.4x	NM	NM
Callaway Golf Co. (NYSE:ELY)	\$8.43	\$8.97	\$6.15	18.4%	\$628.3	\$698.5	0.8x	1814.4x	NM	NM
Columbia Sportswear Company (NasdaqGS:COLM)	\$78.75	\$79.48	\$47.72	30.7%	\$2,716.8	\$2,421.4	1.5x	14.0x	18.3x	32.9x
Dunlop Sports Co. Ltd. (TSE:7825)	\$11.99	\$12.25	\$9.43	-5.3%	\$347.5	\$352.9	0.5x	7.7x	17.7x	32.4x
Escalade Inc. (NasdaqGM:ESCA)	\$11.77	\$12.41	\$5.23	36.7%	\$159.3	\$180.8	1.1x	9.9x	12.9x	16.3x
Johnson Outdoors Inc. (NasdaqGM:JOUT)	\$26.95	\$28.75	\$19.76	0.5%	\$266.9	\$219.5	0.5x	6.2x	8.2x	15.9x
Mizuno Corporation (TSE:8022)	\$5.08	\$6.28	\$3.65	-15.2%	\$634.5	\$753.5	0.4x	12.3x	23.8x	30.2x
Nautilus Inc. (NYSE:NLS)	\$8.43	\$9.87	\$3.48	16.8%	\$262.6	\$234.9	1.1x	14.4x	18.1x	33.0x
Quiksilver Inc. (NYSE:ZQK)	\$8.77	\$9.29	\$4.26	24.8%	\$1,486.5	\$2,278.5	1.3x	22.3x	43.5x	NM
SPY Inc (OTCBB:XSPY)	\$1.45	\$1.61	\$1.01	-3.3%	\$19.1	\$41.6	1.1x	26.0x	32.3x	NM

Notes

(1) EBITDA statistics don't include NasdaqGS:BDE and NYSE:ELY
(2) EBIT statistics don't include TSE:8022, NYSE:ZQK, and OTCBB:XSPY
Source: S&P Capital IQ

High	2.5x	26.0x	18.3x	33.0x
Low	0.3x	5.6x	8.2x	15.9x
Mean	1.1x	13.3x	15.0x	24.2x
Median	1.1x	13.1x	17.5x	23.4x

Performance Metrics										
	TTM	Revenue	Ī	TTM Financials			Margins			
	as of	Growth	Revenue	EBITDA	EBIT	Gross Profit	EBITDA	EBIT		
Bauer Performance Sports Ltd. (TSX:BAU)	11/30/2013	5.8%	\$412.8	\$51.0	\$43.3	36.0%	12.3%	10.5%		
Billabong International Limited (ASX:BBG)	9/30/2013	-6.8%	\$1,231.5	\$70.6	\$32.2	51.2%	5.7%	2.6%		
Black Diamond, Inc. (NasdaqGS:BDE)	9/30/2013	17.1%	\$191.4	\$3.6	(\$4.5)	38.9%	1.9%	NM		
Callaway Golf Co. (NYSE:ELY)	9/30/2013	-3.7%	\$835.6	\$0.4	(\$27.1)	37.2%	0.0%	NM		
Columbia Sportswear Company (NasdaqGS:COLM)	9/30/2013	-2.5%	\$1,652.9	\$172.9	\$132.4	43.1%	10.5%	8.0%		
Dunlop Sports Co. Ltd. (TSE:7825)	9/30/2013	-0.2%	\$646.3	\$46.1	\$20.0	47.7%	7.1%	3.1%		
Escalade Inc. (NasdaqGM:ESCA)	10/5/2013	10.2%	\$158.1	\$18.3	\$14.0	30.8%	11.6%	8.9%		
Johnson Outdoors Inc. (NasdaqGM:JOUT)	9/27/2013	3.4%	\$426.5	\$35.2	\$26.7	40.5%	8.3%	6.3%		
Mizuno Corporation (TSE:8022)	9/30/2013	7.8%	\$1,738.5	\$61.3	\$31.6	39.9%	3.5%	1.8%		
Nautilus Inc. (NYSE:NLS)	9/30/2013	9.5%	\$206.7	\$16.3	\$13.0	49.0%	7.9%	6.3%		
Quiksilver Inc. (NYSE:ZQK)	10/31/2013	-6.8%	\$1,810.6	\$102.3	\$52.4	48.7%	5.7%	2.9%		
SPY Inc (OTCBB:XSPY)	9/30/2013	3.6%	\$37.3	\$1.6	\$1.3	49.3%	4.3%	3.5%		

High	51.2%	12.3%	10.5%
Low	30.8%	0.0%	1.8%
Mean	42.7%	6.6%	5.4%
Median	41.8%	6.4%	4.9%





Clocod	Performance Apparel and Spor			Doroent		TEV/	TEV/
Closed	Toward Burdana Barada Mari	D	Callana	Percent	TEV		
Date Target	Target Business Description	Buyers/Investors	Sellers	Sought (%)	TEV	EBITDA	Revenue
12/31/2013 Postursizer, Inc.	Postursizer, Inc. doing business as PostureFit, manufactures fitness and exercise equipment. It offers its products to chiropractors, fitness	Bullzi Holdings, Inc (OTCPK:BLLZ)	-	100.0	-	-	
	professionals, physical therapists, schools, and consumers. The company was	IIIC (OTCPK.BLLZ)					
	founded in 2010 and is based in Southport, North Carolina. As of December						
	31, 2013, Postursizer, Inc. operates as a subsidiary of Bullzi Holdings, Inc.						
12/31/2013 Electra Bicycle	Electra Bicycle Company, LLC manufactures and supplies bikes. It also	Trek Bicycle	Caltius Capital	100.0		-	
Company, LLC	provides bike accessories, such as apparel, baskets and bags, bells, blings,	Corporation	Management				
	covers, lights, mirrors, seats and grips, valve caps, bottle cages and cup						
	holders, camera mounts, mud flaps, and rear racks and carriers. In addition,						
	the company offers bike parts, including bike frames and forks, handlebars						
	and brake levers, pedals, stems, tires and tubes, wheels and hub sets, crank						
	sets and chain rings, fender sets, kickstands and kickstand tools, and						
	seatpost clamps. Electra Bicycle markets and sells its products through dealers						
	in the United States, Canada, Austria, Benelux, Czech Republic, France,						
	Germany, Greece, Hungary, Israel, Italy, Latvia, Poland, Portugal, Romania, the Russian Federation, Slovakia, Slovenia, Spain, Sweden, Switzerland, the						
	United Kingdom, Australia, Japan, New Zealand, and South Africa; and online.						
	The company was founded in 1993 and is based in Vista, California. As of						
	December 31, 2013, Electra Bicycle Company, LLC operates as a subsidiary of						
	Trek Bicycle Corporation.						
2/20/2013 Tippmann Sports	, Tippmann Sports, LLC manufactures paintball markers and accessories. It	G.I. Sportz Inc.	Summit Partners	100.0	-		
LLC	offers automatic, gravity fed semi-auto, and electro-pneumatic paintball						
	markers; forced fed hoppers, air powered forced fed hopper systems, semi-						
	auto caliber pistols, and spool valve markers; hammerhead, flatline, and						
	sniper barrels; and pathfinders and mods. The company also provides field						
	gear jerseys and pants, special forces jerseys and pants, patrol and assault						
	vests, chest protectors, field back packs, duffle bags, roller bags, slings, tactical slings, harnesses, street wear, shirts, patches, and stainless steel						
	water bottles; and accessories, such as loaders, goggles, grenades,						
	squeegees, tanks, barrel sleeves, remote lines, multi-tool, and paintballs. It						
	offers its products online, as well as through paintball and online dealers,						
	retail stores, distributors, and certified tech centers in the United States,						
	Canada, Latin America, Europe, the Middle East, Africa, and Asia/Pacific.						
	Tippmann Sports, LLC was formerly known as Tippmann Pneumatics LLC. The $$						
	company was founded in 1986 and is headquartered in Fort Wayne, Indiana						
	with additional offices in Fort Wayne, Indiana; and Buffalo Grove, Illinois. As						
	of December 20, 2013, Tippmann Sports, LLC operates as a subsidiary of G.I.						
7/12/2012 Plantimoud I I C	Sportz Inc.	Lothon	Drainia Canital	100.0			
1/12/2013 Plastimayd LLC	Plastimayd LLC manufactures and installs vinyl pool liners, safety covers, and winter domes for swimming pools in outdoor living spaces. It also offers pool	Latham International LP	Prairie Capital, L.P.	100.0	-	-	
	stairs and other custom accessories. In addition, the company provides pool	international Er	L.F.				
	warranty and repair services. It offers its products through a network of						
	representatives and dealers in the United States. The company was founded in						
	1954 and is based in Oregon City, Oregon. As of December 12, 2013,						
	Plastimayd LLC operates as a subsidiary of Latham International LP.						
1/13/2013 DMI Sports, Inc.,	As of November 13, 2013, Indoor Games Business of DMI Sports, Inc. was	Escalade Sports,	DMI Sports, Inc.	100.0	-	-	
Indoor Games	acquired by Escalade Sports, Inc. Indoor Games Business of DMI Sports, Inc.	Inc.					
Business	comprises indoor games business.						
	GolfMaster Green Corp. designs and manufactures practice putting surfaces	-	First Choice	100.0	\$0.1	-	
Corp.	for golfers. It offers adjustable practice putting and chipping greens, including		Products Inc.				
	residential artificial turfs, artificial putting greens, artificial grass turfs, practice golf greens, artificial lawn turfs, and artificial putting greens. The						
	company also provides accessories, such as chipping mats and rough grass						
	segments; and modular components. It sells its products through authorized						
	dealers in Canada. GolfMaster Green Corp. is based in Canada.						
/07/2013 Mervin	Mervin Manufacturing, Inc. designs and manufactures snowboarding and	Altamont Capital	QS Wholesale,	100.0	\$51.5	-	
Manufacturing,	skateboarding products in the United States. The company was founded in	Partners	Inc.				
Inc.	1977 and is based in Sequim, Washington. Mervin Manufacturing, Inc.						
	operates as a subsidiary of Quiksilver Inc.						





Juvenile Products & Toys

		Valua	tion Metric	S							
	Stock	52 -	Week	% Change	% Change Market I		Enterprise Value to:			Price to	
	Price	High	Low	Quarter	Cap	Value	Revenue	EBITDA	EBIT	Earnings	
Crown Crafts, Inc. (NasdaqCM:CRWS)	\$7.77	\$8.20	\$4.81	7.7%	\$76.6	\$74.9	0.9x	7.4x	8.2x	14.1x	
Goodbaby International Holdings Limited (SEHK:1086)	\$0.55	\$0.61	\$0.34	10.3%	\$557.6	\$491.7	0.9x	12.8x	19.7x	35.4x	
JAKKS Pacific, Inc. (NasdaqGS:JAKK)	\$6.72	\$13.67	\$4.45	49.3%	\$147.3	\$233.4	0.4x	NM	NM	NM	
Kid Brands, Inc. (NYSE:KID)	\$1.02	\$1.85	\$0.95	-30.6%	\$22.5	\$78.4	0.4x	NM	NM	NM	
LeapFrog Enterprises Inc. (NYSE:LF)	\$7.94	\$11.95	\$7.40	-15.7%	\$547.3	\$468.9	0.8x	5.3x	6.1x	11.7x	
MEGA Brands Inc. (TSX:MB)	\$14.32	\$16.94	\$9.03	-9.2%	\$328.5	\$395.2	0.9x	7.7x	10.4x	25.6x	
Pumpkin Patch Limited (NZSE:PPL)	\$0.73	\$1.22	\$0.62	-18.5%	\$123.9	\$163.7	0.7x	11.1x	17.0x	29.0x	
Summer Infant, Inc. (NasdaqCM:SUMR)	\$1.81	\$3.73	\$1.67	-34.7%	\$32.5	\$83.9	0.4x	10.1x	53.3x	NM	
TOMY Company, Ltd. (TSE:7867)	\$4.46	\$5.15	\$4.03	-3.3%	\$419.9	\$796.1	0.4x	6.5x	19.0x	15.2x	

Notes

(1) EBITDA statistics don't include NYSE:KID (2) EBIT statistics don't include NasdaqCM:SUMR

Source: S&P Capital IQ

High	0.9x	12.8x	19.7x	35.4x	
Low	0.4x	5.3x	6.1x	11.7x	ĺ
Mean	0.6x	8.7x	13.4x	21.8x	
Median	0.7x	7.7x	13.7x	20.4x	ĺ

		Performa	nce Metrics						
	TTM	Revenue	1	TM Financial	s		Margins		
	as of	Growth	Revenue	EBITDA	EBIT	Gross Profit	EBITDA	EBIT	
Crown Crafts, Inc. (NasdaqCM:CRWS)	9/29/2013	-1.1%	\$80.3	\$10.1	\$9.1	26.9%	12.6%	11.4%	
Goodbaby International Holdings Limited (SEHK:1086)	6/30/2013	0.9%	\$557.0	\$38.3	\$25.0	21.1%	6.9%	4.5%	
JAKKS Pacific, Inc. (NasdaqGS:JAKK)	9/30/2013	-6.8%	\$628.7	(\$33.6)	(\$56.1)	24.1%	NM	NM	
Kid Brands, Inc. (NYSE:KID)	9/30/2013	-14.7%	\$200.1	(\$3.5)	(\$6.5)	25.1%	NM	NM	
LeapFrog Enterprises Inc. (NYSE:LF)	9/30/2013	11.9%	\$611.6	\$88.1	\$76.8	41.4%	14.4%	12.6%	
MEGA Brands Inc. (TSX:MB)	9/30/2013	7.4%	\$431.1	\$51.6	\$37.9	37.5%	12.0%	8.8%	
Pumpkin Patch Limited (NZSE:PPL)	9/30/2013	-4.0%	\$229.5	\$14.7	\$9.6	54.0%	6.4%	4.2%	
Summer Infant, Inc. (NasdaqCM:SUMR)	9/30/2013	-9.1%	\$221.9	\$8.3	\$1.6	31.3%	3.8%	0.7%	
TOMY Company, Ltd. (TSE:7867)	9/30/2013	-3.0%	\$1,794.6	\$122.8	\$41.9	31.4%	6.8%	2.3%	

High	54.0%	14.4%	12.6%
Low	21.1%	3.8%	0.7%
Mean	32.5%	9.0%	6.4%
Median	31.3%	6.9%	4.5%





		Juvenile Products and T	oys					
Closed					Percent		TEV/	TEV/
Date	Target	Target Business Description	Buyers/Investors	Sellers	Sought (%)	TEV	EBITDA	Revenue
12/24/2013	McCubbin Hosiery, LLC	McCubbin Hosiery, LLC designs, manufactures, and distributes hosiery for men, women, and children. It offers footwear, such as slippers and toes;	Guardian Capital Partners	-	-			
	riosiciy, EEC	athletic and lifestyle footwear for fashion icons, actresses, Olympic soccer	Tal tricis					
		players, and scores of tennis champions; soft-soled leather footwear for						
		newborns and four-year-olds, including organic socks for infants and toddlers;						
		and layette and children's clothing, such as infant booties, socks, and tights.						
		The company sells its products through retailers and wholesalers in the United						
		States and internationally. McCubbin Hosiery was founded in 1952 and is						
		based in Oklahoma City, Oklahoma.						
11/22/2013	Skip Hop, Inc.	1 1.	Fireman Capital	-	-			
		parents. The company's products include diaper bags, coolers, pacifier	Partners					
		pockets, swipes, triple bottle bags, backpacks, lunch bags, and wipes cases.						
		Additionally, it supplies cribs, changing pads, bath toys, and pallette bowls. The company was founded in 2003 and is based in New York, New York.						
10/23/2013	Carbar	Gerber Childrenswear, LLC manufactures and markets infant and toddler	Providence	Sun Capital	100.0			
0/23/2013	Childrenswear.	apparel and related products. The company offers T-shirts, sleepwear,	Apparel Inc.	Partners, Inc.	100.0			
	LLC	bibs/burp cloths, bath/bedding products, cloth diapers, hospital essentials,	Аррагет пс.	raitileis, iiic.				
	LLO	baby caps and mitten sets, terry socks, booties, and bodysuits for newborns;						
		and pajamas, training pants, blanket sleepers, underwear, bodysuits,						
		playwear, and toys for boys, girls, and neutrals. It markets its products online;						
		and through retail stores in the United States and internationally. The						
		company was founded in 1928 and is based in Greenville, South Carolina. As						
		of October 23, 2013, Gerber Childrenswear, LLC operates as a subsidiary of						
		Providence Apparel Inc.						
0/16/2013	NJoy Baby S.L.	NJoy Baby S.L. manufactures baby strollers. The company was founded in 2011	Baby Jogger, LLC	-	100.0			·
		and is based in Sabadell, Spain. As of October 16, 2013, NJoy Baby S.L.						
		operates as a subsidiary of The Baby Jogger Company.						





Health, Beauty Aid, & Personal Care

		Valua	ation Metrics							
	Stock	52 -	Week	% Change	Market	Enterprise	Enterp	rise Value	e to:	Price to
	Price	High	Low	Quarter	Cap	Value	Revenue	EBITDA	EBIT	Earnings
Atrium Innovations Inc. (TSX:ATB)	\$22.87	\$23.06	\$10.83	34.5%	\$715.9	\$964.5	2.0x	10.4x	11.8x	19.1x
CCA Industries Inc. (AMEX:CAW)	\$2.95	\$4.80	\$2.79	-14.5%	\$20.7	\$13.8	0.3x	NM	NM	NM
Elizabeth Arden, Inc. (NasdaqGS:RDEN)	\$35.45	\$49.57	\$30.37	-4.0%	\$1,049.2	\$1,492.2	1.1x	10.0x	14.7x	22.3x
Helen of Troy Limited (NasdaqGS:HELE)	\$49.38	\$49.83	\$32.34	11.6%	\$1,582.4	\$1,802.9	1.4x	9.7x	11.8x	18.4x
Inter Parfums Inc. (NasdaqGS:IPAR)	\$35.81	\$38.94	\$19.55	19.4%	\$1,103.1	\$942.7	1.5x	8.1x	9.0x	73.2x
Lifevantage Corporation (NasdaqCM:LFVN)	\$1.65	\$3.07	\$1.37	-30.7%	\$169.1	\$141.1	0.7x	8.3x	9.4x	22.8x
Mannatech, Incorporated (NasdaqGS:MTEX)	\$16.96	\$35.00	\$5.52	-29.4%	\$45.0	\$26.8	0.2x	4.2x	6.6x	24.5x
Natural Alternatives International Inc. (NasdaqGM:NAII)	\$5.58	\$6.35	\$4.03	-3.0%	\$38.5	\$23.7	0.4x	3.6x	6.8x	17.5x
Natural Health Trends Corp. (OTCPK:NHTC)	\$3.20	\$3.75	\$0.77	73.9%	\$36.3	\$27.2	0.7x	8.9x	9.1x	19.1x
Nature's Sunshine Products Inc. (NasdaqCM:NATR)	\$17.32	\$20.15	\$13.30	-8.9%	\$280.7	\$215.1	0.6x	6.5x	7.5x	14.2x
Reliv International, Inc. (NasdaqGS:RELV)	\$2.81	\$3.98	\$1.15	7.3%	\$35.5	\$34.2	0.5x	16.0x	27.9x	45.0x
Revlon, Inc. (Nasdaq:REV)	\$24.96	\$29.31	\$14.82	-10.1%	\$1,306.8	\$2,450.9	1.7x	9.9x	11.4x	16.2x
Shaklee Global Group, Inc. (JASDAQ:8205)	\$19.47	\$19.50	\$7.04	20.9%	\$283.5	\$309.5	0.7x	3.2x	3.8x	9.5x
USANA Health Sciences Inc. (NYSE:USNA)	\$75.58	\$92.00	\$32.03	-12.9%	\$1,048.4	\$933.1	1.3x	7.2x	7.8x	14.3x

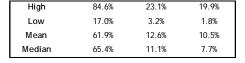
Notes

(1) EBIT statistics don't include NasdaqGS:RELV

Source: S&P Capital IQ

High	2.0x	16.0x	14.7x	73.2x
Low	0.2x	3.2x	3.8x	9.5x
Mean	0.9x	8.2x	9.1x	24.3x
Median	0.7x	8.3x	9.1x	19.1x

		Performa	nce Metrics					
	TTM	Revenue	Т	TM Financial	s		Margins	
	as of	Growth	Revenue	EBITDA	EBIT	Gross Profit	EBITDA	EBIT
Atrium Innovations Inc. (TSX:ATB)	9/30/2013	9.3%	\$471.8	\$92.4	\$81.6	49.6%	19.6%	17.3%
CCA Industries Inc. (AMEX:CAW)	8/31/2013	-18.0%	\$44.1	(\$3.2)	(\$3.5)	51.8%	NM	NM
Elizabeth Arden, Inc. (NasdaqGS:RDEN)	9/30/2013	5.0%	\$1,343.6	\$149.3	\$101.4	49.2%	11.1%	7.5%
Helen of Troy Limited (NasdaqGS:HELE)	11/30/2013	5.9%	\$1,330.7	\$185.9	\$152.2	39.3%	14.0%	11.4%
Inter Parfums Inc. (NasdaqGS:IPAR)	9/30/2013	-4.7%	\$635.0	\$117.0	\$104.4	51.8%	18.4%	16.4%
Lifevantage Corporation (NasdaqCM:LFVN)	9/30/2013	30.0%	\$206.6	\$16.9	\$15.0	84.6%	8.2%	7.3%
Mannatech, Incorporated (NasdaqGS:MTEX)	9/30/2013	-3.3%	\$173.2	\$6.4	\$4.1	80.1%	3.7%	2.4%
Natural Alternatives International Inc. (NasdaqGM:NAII)	9/30/2013	-10.5%	\$63.5	\$6.6	\$3.5	17.0%	10.3%	5.5%
Natural Health Trends Corp. (OTCPK:NHTC)	9/30/2013	10.4%	\$41.5	\$3.1	\$3.0	75.5%	7.4%	7.2%
Nature's Sunshine Products Inc. (NasdaqCM:NATR)	9/30/2013	1.0%	\$373.0	\$33.0	\$28.7	74.6%	8.9%	7.7%
Reliv International, Inc. (NasdaqGS:RELV)	9/30/2013	-1.4%	\$67.7	\$2.1	\$1.2	79.3%	3.2%	1.8%
Revlon, Inc. (Nasdaq:REV)	9/30/2013	1.3%	\$1,412.7	\$247.6	\$215.5	64.3%	17.5%	15.3%
Shaklee Global Group, Inc. (JASDAQ:8205)	9/30/2013	56.7%	\$414.0	\$95.7	\$82.4	66.6%	23.1%	19.9%
USANA Health Sciences Inc. (NYSE:USNA)	9/28/2013	11.9%	\$700.4	\$129.4	\$120.3	82.3%	18.5%	17.2%







		Health, Beauty Aids, and Pers	onal Care					
Closed					Percent		TEV/	TEV/
Date	Target	Target Business Description	Buyers/Investors	s Seller:	s Sought (%)	TEV	EBITDA	Revenue
2/11/2013	China Education	As of December 11, 2013, China Education Technology, Inc. was acquired by	Valentine Beauty,	-	100.0	-		-
	Technology, Inc.	Valentine Spa, Inc., in a reverse merger transaction. Valentine Beauty, Inc.	Inc.					
		sells pharmaceutical grade beauty and health products in the anti-aging						
		industry. It offers Face-Lift Kit, and Firm and Lift products, as well as anti-						
		aging, make-up, skin care, minerals, Kianomer, and Jeunesse products. The						
		company sells its products on the Internet and TV, as well as at speaking						
		engagements worldwide. The company was formerly known as China Education						
		Technology, Inc. and changed its name to Valentine Beauty, Inc. in December						
		2013. Valentine Beauty, Inc. is headquartered in Rutherfordton, North						
		Carolina.						
/11/2013	Marula Oil	Marula Oil manufactures personal products. It offers marula oil, cleanser and	ROK Stars PLC	-	100.0	-		-
		moisturizer. The company is based in the United States. As of November 11,	(BST:RKS)					
		2013, Marula Oil operates as a subsidiary of ROK Stars PLC.						
/22/2013	Agel Enterprises,	Agel Enterprises, LLC develops, produces, and distributes nutritional	CVSL Inc.	-	100.0	-		-
	LLC	supplements and cosmetics in gel form. It offers life-sustaining nutrients,	(OTCPK:CVSL)					
		vitamins and minerals, healthy heart and mind products, energy products,						
		mental energy and weight loss products, immune system and healthy joints						
		products, digestive system products, and inside out beauty products. The						
		company also offers Gel Care, which include various skin nutrition products;						
		and Topical Gels that relieves from every day aches, pains, and stress. In						
		addition, it offers value packs. The company also offers its products online.						
		Agel Enterprises, LLC was founded in 2005 and is based in Lehi, Utah. As of						
		October 22, 2013, Agel Enterprises, LLC operates as a subsidiary of CVSL Inc.						
/23/2013	Feminine Hygiene	As of October 23, 2013, Feminine Hygiene Business was acquired by Energizer	Energizer	Johnson &	100.0	\$185.0		- 0.7
	Business	Holdings Inc. Feminine Hygiene Business comprises the Stayfree pad,	Holdings Inc.	Johnson Inc	.;			
		Carefree liner, and o.b. tampon feminine hygiene brands in the United States, $% \left(1\right) =\left(1\right) \left($	(NYSE:ENR)	McNEIL-PPC	, Inc.			
		Canada, and the Caribbean.						





Household Products

		Valua	ition Metrics							
	Stock	52 - '	Week	% Change	Market	Enterprise	Enterp	rise Value	e to:	Price to
	Price	High	Low	Quarter	Cap	Value	Revenue	EBITDA	EBIT	Earnings
Blyth, Inc. (NYSE:BTH)	\$10.88	\$19.98	\$8.65	-21.3%	\$174.3	\$288.2	0.3x	5.4x	7.2x	12.7x
CSS Industries Inc. (NYSE:CSS)	\$28.68	\$31.94	\$21.57	19.5%	\$266.1	\$229.0	0.7x	6.9x	8.9x	17.0x
CTI Industries Corp. (NasdaqCM:CTIB)	\$5.84	\$6.60	\$4.17	20.9%	\$19.0	\$35.8	0.7x	10.8x	25.2x	161.2x
EveryWare Global, Inc. (NasdaqGM:EVRY)	\$8.28	\$13.74	\$7.08	-27.4%	\$182.5	\$467.3	1.1x	11.3x	18.6x	NM
Libbey Inc. (AMEX:LBY)	\$21.00	\$26.00	\$17.80	-11.7%	\$447.3	\$841.5	1.0x	6.6x	10.0x	14.4x
Lifetime Brands, Inc. (NasdaqGS:LCUT)	\$15.73	\$16.35	\$10.28	2.9%	\$200.4	\$294.4	0.6x	8.0x	11.0x	15.1x
Prestige Brands Holdings, Inc. (NYSE:PBH)	\$35.80	\$36.69	\$19.48	18.9%	\$1,851.4	\$2,803.5	4.5x	13.1x	14.0x	24.1x
WD-40 Company (NasdaqGS:WDFC)	\$74.68	\$79.31	\$47.00	15.1%	\$1,139.7	\$1,111.7	3.0x	17.6x	19.3x	32.2x
Zep, Inc. (NYSE:ZEP)	\$18.16	\$21.34	\$12.64	11.7%	\$417.5	\$634.3	0.9x	10.5x	15.3x	20.4x

Notes

(1) EBIT statistics don't include NasdaqCM:CTIB

Source: S&P Capital IQ

High	4.5x	17.6x	19.3x	161.2x	
Low	0.3x	5.4x	7.2x	12.7x	İ
Mean	1.4x	10.0x	13.0x	37.1x	ĺ
Median	0.9x	10.5x	12.5x	18.7x	ĺ

		Performa	nce Metrics						
	TTM	Revenue	Ţ	TM Financial	S		Margins		
	as of	Growth	Revenue	EBITDA	EBIT	Gross Profit	EBITDA	EBIT	
Blyth, Inc. (NYSE:BTH)	9/30/2013	-21.7%	\$955.3	\$53.3	\$40.1	65.4%	5.6%	4.2%	
CSS Industries Inc. (NYSE:CSS)	9/30/2013	-14.5%	\$329.2	\$33.3	\$25.7	31.1%	10.1%	7.8%	
CTI Industries Corp. (NasdaqCM:CTIB)	9/30/2013	10.0%	\$53.0	\$3.3	\$1.4	21.8%	6.2%	2.7%	
EveryWare Global, Inc. (NasdaqGM:EVRY)	9/30/2013	0.0%	\$434.1	\$41.4	\$25.2	24.1%	9.5%	5.8%	
Libbey Inc. (AMEX:LBY)	9/30/2013	-0.5%	\$820.0	\$127.5	\$84.4	23.1%	15.5%	10.3%	
Lifetime Brands, Inc. (NasdaqGS:LCUT)	9/30/2013	4.9%	\$492.7	\$37.0	\$26.8	36.5%	7.5%	5.4%	
Prestige Brands Holdings, Inc. (NYSE:PBH)	9/30/2013	14.0%	\$626.2	\$213.9	\$200.7	56.2%	34.2%	32.1%	
WD-40 Company (NasdaqGS:WDFC)	11/30/2013	4.5%	\$368.8	\$64.2	\$58.6	51.8%	17.4%	15.9%	
Zep, Inc. (NYSE:ZEP)	9/30/2013	5.8%	\$696.4	\$60.5	\$42.2	47.2%	8.7%	6.1%	

High	65.4%	34.2%	32.1%
Low	21.8%	5.6%	2.7%
Mean	39.7%	12.8%	10.0%
Median	36.5%	9.5%	6.1%





		Household Products						
Closed	Towart	Torost Business Description	Punyoro/Improstant	Callar	Percent	TEV	TEV/	TEV/
Date 11/30/2013	Target Pod Wing	Target Business Description Red Wing Stoneware Co. Inc. manufactures and sells pottery in Minnesota. It	Buyers/Investors	Sellers	Sought (%) 100.0	TEV	EBITDA	Revenue
	Stoneware Co.	offers its products through its factory showroom and other retail businesses.			100.0			
	Inc.	The company also operates an online store for bean pots, Christmas						
		ornaments, florist vases, syrup jugs, butter crocks, cream can utensil holders, $% \left(1\right) =\left(1\right) \left(
		chicken feeders, candles and accessories, food products and mixes,						
		personalized stoneware, lamps and lamp shades, kitchen accessories, dinner plates and platters, pitchers, bowls, bean pots and soup tureens, kitchen						
		stoneware, beater jars, bread and oven bakers, vases and planters, mugs,						
		and steins and tumblers. In addition, its online store offers books and cards,						
		counter top stoneware, tart warmers, pets and wild life products, candle						
		holders, water coolers, cooler stands, butter churns, and replacement lids;						
		caps and jackets, hoodies, and tee and sweat shirts; and beaters, countertop						
		stoneware, coffee servers, casserole and soup toureens, electric table lamps, warmers, and yankee candles. The company serves communities, churches,						
		businesses, and individuals. Red Wing Stoneware Co. Inc. was founded in						
		1877 and is based in Red Wing, Minnesota.						
11/05/2013	Yard Marvel Mfg.	Yard Marvel Mfg. Co., Inc. manufactures lawn, garden, and landscaping	Mackissic, Inc		100.0		-	-
,	Co., Inc.	equipment for home and professional use. It offers renter tillers and mini-						
		tillers for commercial, rental, and residential care; and motor rake products, mini-rake products, power rakes, plugger aerators, and small pluggers. The						
		company also provides product support services, such as parts lists,						
		schematics, and technical support documents for its products and accessories.						
		It sells its products through dealers and equipment providers in the United						
		States. The company was founded in 1955 and is based in Spokane,						
		Washington. As of November 5, 2013, Yard Marvel Mfg. Co., Inc. operates as						
12/04/2013	Figulo	a subsidiary of Mackissic, Inc. Figulo Corporation manufactures and delivers ceramic objects using 3D	3D Systems Corp		100.0			
	Corporation	printing. The company offers tableware, tiles, kitchenware, bathroom	(NYSE:DDD)		100.0			
		products, and cups. Its customers include consumers, makers, artists,						
		designers, and architects. The company was founded in 2011 and is based in						
		Boston, Massachusetts. As of December 4, 2013, Figulo Corporation operates						
12/03/2013	Americare -	as a subsidiary of 3D Systems Corp. Americare - National Hygiene & Supply, Inc. manufactures janitorial supplies	Enviro-Master, -		100.0			
	National Hygiene	and germicidal disinfectants in Chicagoland. Its products include air	LLC		100.0			
	& Supply, Inc.	fresheners, all purpose and floor cleaners, cleaners and disinfectants, facial						
		tissues, green cleaning products, hand soaps and detergents, hard surface						
		sanitizers, instant hand sanitizers, paper towels, pest control products,						
		sanitary items, toilet tissues, and trash liners; and touch free automatic systems, including disinfectant refills, automatic flush valves, and urinal and						
		toilet dispensers. The company also provides deep cleaning, maintenance, and						
		power washing services for restrooms, kitchens, prep areas, and other places;						
		and feminine hygiene systems and supplies. Its clients include local and						
		national chain restaurant chains, local and regional grocers, manufacturers						
		and industrial facilities, schools, service stations/mini marts, healthcare facilities, and health clubs. The company markets its products through						
		distributors, as well as online. The company was founded in 1991 and is based						
		in Addison, Illinois. As of December 3, 2013 Americare - National Hygiene &						
		Supply, Inc. operates as a subsidiary of Enviro-Master, LLC.						
11/21/2013	Trademark	Trademark Global, Inc. manufactures and supplies housewares, artworks,	Blue Point Capital -		100.0		-	-
	Global, Inc.	home décor products, hardware, toys, sporting goods, game room solutions,	Partners					
		consumer electronics, and more. It offers kitchen accessories, health products, home products, outdoorsman products, toys, rocking animals,						
		canvas art collections, kitchen knives, game room furniture and decors,						
		outdoor and garden supplies, games, electronic fireplaces, hardware and						
		storage, hunting knives, pet products, fishing products, luxury travel gear,						
		and survival knives. The company sells its products through mass market						
		Internet retailers. Trademark Global, Inc. was founded in 1999 and is based in						
10/30/2013	Sun Industrial	Lorain, Ohio. As of October 30, 2013, Sun Industrial Chemical Inc. was acquired by Miller's	Miller's Textile -		100.0			
	Chemical Inc.	Textile Services, Inc. Sun Industrial Chemical Inc. manufactures commercial	Services, Inc.					
	Chemical Inc.	Textile Services, Inc. Sun Industrial Chemical Inc. manufactures commercial cleaning products and hygienic paper supplies. The company is based in	Services, Inc.					





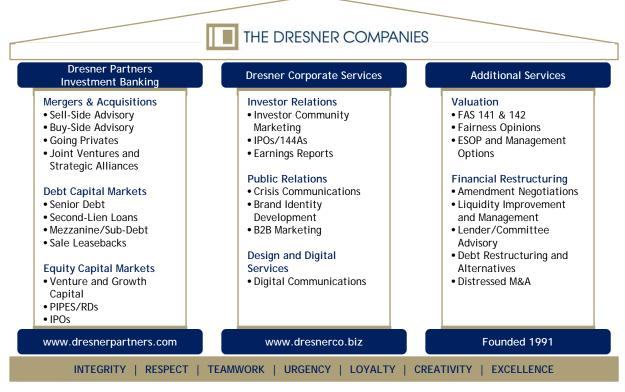
Household Products							
Closed				Percent		TEV/	TEV/
Date Target	Target Business Description	Buyers/Investors	Sellers	Sought (%)	TEV	EBITDA	Revenue
11/22/2013 Weiman Products, LLC	Weiman Products, LLC manufactures and markets surface cleaning products. The company offers cleaners and polishes, wipes and sprays, scrubbing pads, gas range degreasers, and adhesive and candle wax removers for stainless steel, glass, leather, wood, electronic, and metal products. It caters to furniture restorers, interior decorators, museums, embassies, craftsmen, and antique experts. Weiman Products, LLC was founded in 1941 and is headquartered in Gurnee, Illinois.	Cortec Group	The Randolph Group, Inc.	100.0	-	-	-
10/30/2013 Renin Corp.	Renin Corp. manufactures and distributes closet doors, wall décor products, systems and hardware, and fabricated glass products. It offers mirrored and decorative panel closet doors, sliding, and bifold products; framed and frameless mirror wall décor products; sliding, bifold, pocket, and overlay door systems and hardware; and custom glass and mirror, closet organization, and shower enclosures. The company supplies its products to the big box, home center, distribution, original equipment manufacturer, fabricator, builder direct, and specialty retail home improvement channels. Renin Corp. was founded in 2007 and is based in Brampton, Canada with manufacturing and distribution centers in Tupelo, Mississippi; Ontario and Vancouver, Canada; and London, United Kingdom. On December 12, 2011, Renin Corp. filed for administration.	BFC Financial Corporation (OTCPK:BFCF); BBX Capital Corporation (NYSE:BBX)	-	100.0	\$15.0	-	-
10/19/2013 Woodmere Chi Inc.	International Holdings Limited. Woodmere China Inc. manufactures and supplies porcelain dinnerware and giftware products for home needs. The company serves customers in the United States and internationally. It also sells its products online. The company is based in New Castle, Pennsylvania.	Steelite International Holdings Limited	-	100.0	-	-	-
10/03/2013 Yankee Candle Investments Li	Yankee Candle Investments LLC, through its subsidiary, The Yankee Candle Company, Inc., is engaged in the design, manufacture, and marketing of candles in the giftware industry. It offers scented candles, home fragrance products, and candle related home décor accessories in various fragrances, colors, and styles. The company sells its products directly, as well as through retail and wholesale channels; a direct mail catalog; and yankeecandle.com Website. As of November 06, 2013, it owned and operated approximately 500 Yankee Candle retail stores. The company was founded in 1969 and is based in Rye, New York. As of October 3, 2013, Yankee Candle Investments LLC operates as a subsidiary of Jarden Corp.	Jarden Corp. (NYSE:JAH)	Yankee Candle Group LLC	100.0	\$1,805.0	-	





Dresner Partners Consumer Products Group

Dresner Partners has been a leader in consumer products middle-market investment banking for over 20 years. Our professionals have completed over 100 consumer and retail transactions in a broad spectrum of subsectors ranging in size from \$10 million to over \$1 billion. We specialize in merger and acquisition advisory, institutional private placements of debt and equity, financial restructuring and corporate turnaround, valuation/fairness opinions and strategic consulting. Dresner Partners is a member of the International M&A Partners (IMAP), an exclusive global organization of leading merger and acquisition advisory firms. The IMAP network includes 40 firms in 30 countries around the world, represented by more than 400 professionals. We provide investment banking expertise to institutions, corporations and business owners around the world.





www.dresnerpartners.com

20 North Clark Street, Suite 3550 Chicago, IL 60602 Telephone: (312) 726-3600 Facsimile: (312) 726-7448 200 Park Avenue, Suite 1700 New York, NY 10166 Telephone: (212) 203-8449 Facsimile: (312) 726-7448

Disclaimer

Information contained in this publication is based on data obtained from sources we deem to be reliable, however, it is not guaranteed as to accuracy and does not purport to be complete. Nothing contained in this publication is intended to be a recommendation of a specific security or company nor is any of the information contained herein intended to constitute an analysis of any company or security reasonably sufficient to form the basis for any investment decision. Nothing contained in this publication constitutes an offer to buy or sell or the solicitation of an offer to buy or sell any security. Officers or employees of Dresner Partners or its affiliates (the "Firm"), or members of their families, may have a beneficial interest in the securities of a specific company mentioned in this publication and may purchase or sell such securities in the open market or otherwise. The Firm does and seeks to do business with companies covered in this report. As a result, readers should be aware that the Firm may have a conflict of interest that could affect the objectivity of this report. Readers should consider this report as only a single factor in making any investment decision.